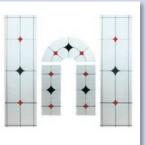

Sunbeam 1CD



Glass type: **TG41**





Glass type: **TG44**

Glass type:

TG128 Satinized

TG129 Satinized

All top panel glass styles can be fitted in the Sunbeam 1 CD Door.

Sunbeam 2CD





Glass type: TG36 Satinized

Vikina




Selecting Door Side Panels



2. Choose your door colour





Cream

Light Oak





Chartwell Green





Door frames are available in white finish as standard. They can be colour matched to the door/side panels at an extra cost.

Rosewood

3. Choose your door furniture

Choose from gold, chrome, black and white.





Unique features of the Composite Flood Door

- Engineered to be flood door compliant with PAS 1188-1:2014
- Super strong monocoque composite structure design
- Superior quality flood seals
- High security with 10 point anti-flood locking system
- 4 concealed hinges
- Triple glazed with double seals
- Wide range of door styles and glass choices
- Durable with real oak effect finish in 10 woodgrain colours
- 'A' rated for Energy Efficiency
- Outstanding average U-Value of 0.64
- Maximum door only size 1010mm x 2199mm
- Minimum door only size 882mm x 1959mm

(Flood Angel stipulates that its Composite Flood Doors are only ever installed by certified Flood Professionals who have been trained and are qualified to fit all of its flood mitigation products).

To find out where your nearest Flood Professional installer is based and to discuss purchasing a Composite Flood Door please contact Flood Angel.







Flood Defender

The Composite

Door

Its unique monocoque, double rebate, high strength structure, state of the art locks and superior quality seals give it unrivalled flood protection qualities.

In addition, the Composite Flood Defender Door also boasts an outstanding average U-Value of 0.64; an 'A' energy efficiency rating; triple glazing in a range of glass options and a choice of 10 attractive woodgrain colour finishes.



For more information call Flood Angel on: **01905 700790** or visit www.floodangel.com





STEPS to choosing your door

Choose your door and glass style

Choose your door colour

Choose your door furniture

Choosing your Composite Flood Door

The advantage of the Composite Door range is its flexibility. Whilst every door has been designed to provide superior flood protection, customers can personalise their finished look by combining door style, glass choice, side panels, door furniture and colour to suit their individual property.


Solid Door Styles



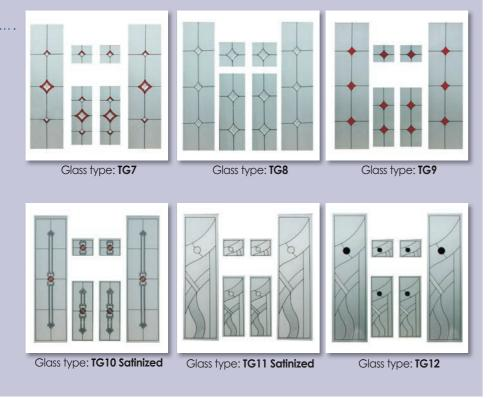





Door Styles with Glass (Plain glass available on all door styles)









Glass type: **TG154 Satinized**



Glass type: TG158 Satinized

Glass type: TG155 Satinized



Cairo

T&G CD

